









ETB18RT

This telescopic platform is equipped with an integrated high capacity battery pack. As a result, it is silent and emissions free, the ideal solution for working in enclosed spaces. It is also equipped with 4 drive wheels for greater stability on any surface. The boom folds for transport so that the vehicle can be shipped in a container.

STANDARD EQUIPMENT

- Proportional controls
- Thumb rocker steering
- Flashing light
- Horn
- Hour counter
- Harsh Environment Kits
- 12V DC Auxiliary Power

PERFORMANCE

- Front oscillating axles to match the terrain irregularities granting optimal adherence to the ground
- · 2 Wheels Steering
- · Four-wheel drive
- · Positive traction four wheel drive
- 360° rotation (continuous)
- · Integral Integrated Special Drive Axle

BASKET

- Self levelling platform
- Rotating basket +/-90°
- Power to platform

SAFETY

- Drive enable system
- Platform load sense system
- On-board diagnostics system
- Tilt indicator with alarm
- Crushing protection
- Emergency lowering system

BATTERY

- TIANNENG Lead-acid battery
- Powersource: 48V/375Ah
- Charger: 48VDC/60A
- Monophase 220V
- Recharge cycle from 0 to 100% (hours)*: 5



STANDARD EQUIPMENT



















ETB18RT Max. working height 18.16 m Max. basket height 16.16 m 11.42 m Max. reach Max. platform load capacity 250 kg Max. Occupants 2 Max. gradeability (stowed) 40% Max. working slope X-5°/Y-5° Max. wind speed 12.5 m/s **Turning radius (outside)** 4.49 m **Turning radius (inside)** 2.92 m **Turret rotation (continuous)** 360° Jib type Regular Jib length 1.5 m Jib movement Jib vertical rotation 132° **Basket width** 0.79 m **Basket length** 1.83 m **Basket rotation** 180° **Total weight** 6,830 kg Travel speed (closed config.) 6.0 km/h Travel speed (working config.) 1.1 km/h 315/55D20 **Tyres** TIANNENG - Lead-acid battery **Battery Type Powersource** 48V/375Ah Charger 48VDC/60A **Charger type** Monophase 220V

34VAC/9kW 34VAC/13kW

145 l

Hydrostatic

STANDARDS COMPLIANCE: EN 280, ANSI/SAIA A92.20

Recharge cycle from 0 to 100% (hours)*

Emergency power system

Hydraulic tank capacity

Driving motors

Lifting motors

Engine pump

Transmission

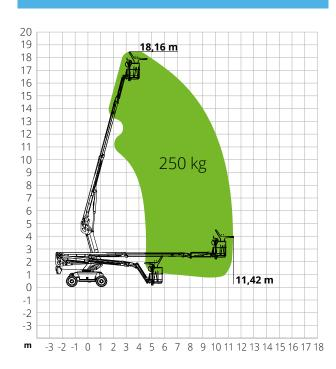
#LIFTDIFFERENT

www.**magnith**.com



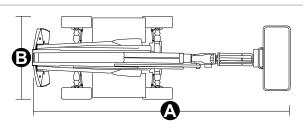
The data in this brochure are provided for the purposes of information and subject to change without notice.

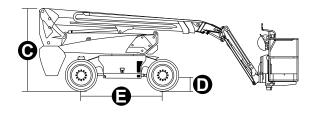
LOAD CHART



DIMENSIONS

A Platfo	rm length	8.40 m
Platfo	rm length (transport)	6.48 m
B Platfo	rm width	2.33 m
Platfo	rm width (transport)	2.33 m
Platfo	rm height	2.49 m
Platfo	rm height (transport)	2.60 m
Wheel	base	2.30 m
Tailsw	ing	1.24 m
Groun	d clearance	0.31 m





^{*}Experimental calculation. The count is affected by climate and usage of the machine.